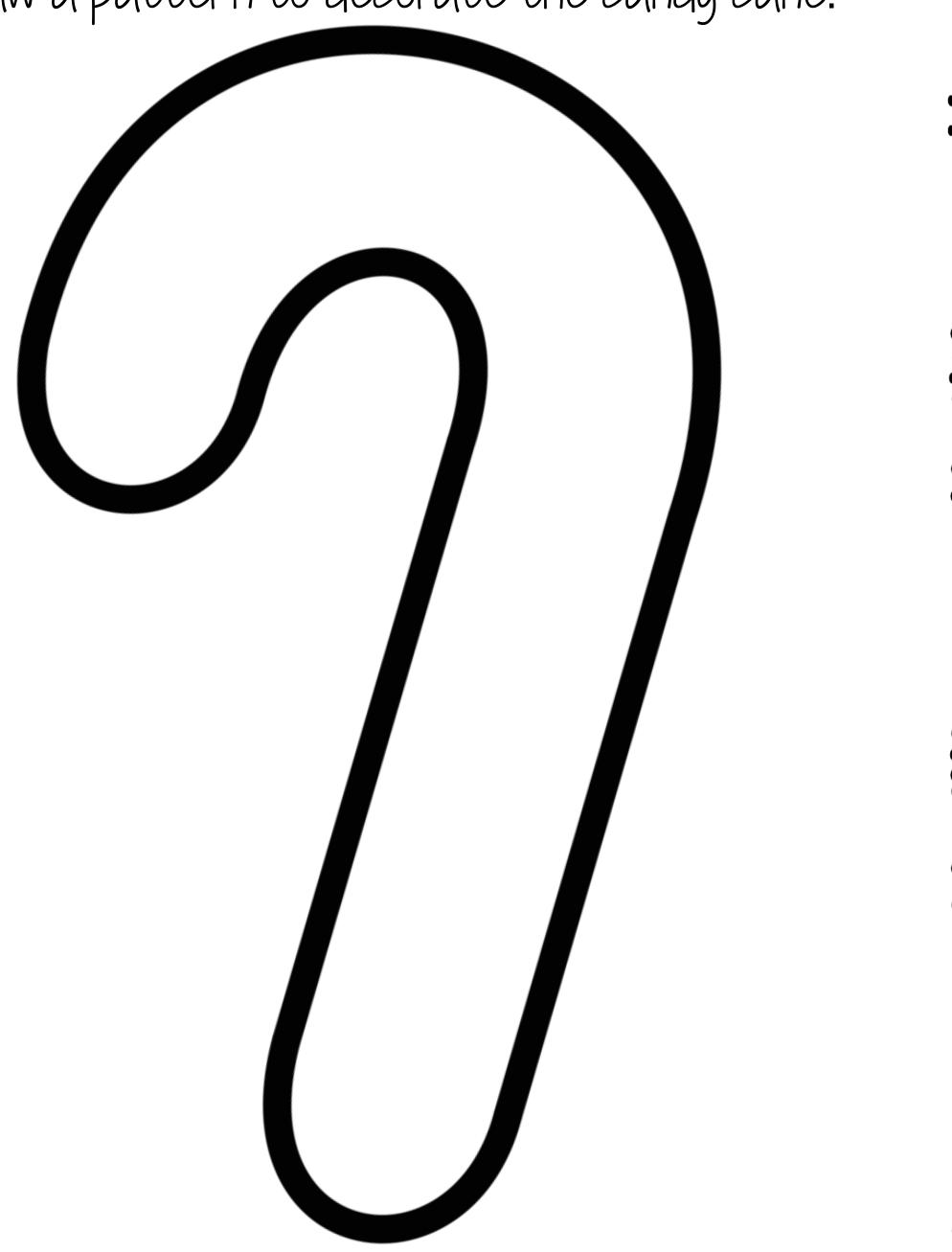


# Pattern candy cane

Name:\_\_\_\_\_

Draw a pattern to decorate the candy cane.




11\*\*

П


POCKET OF PRESCHOOL

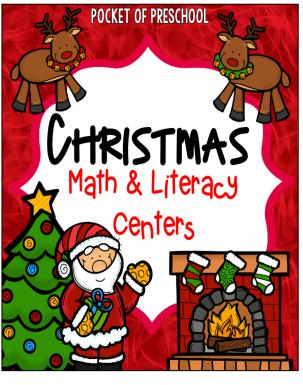
11••

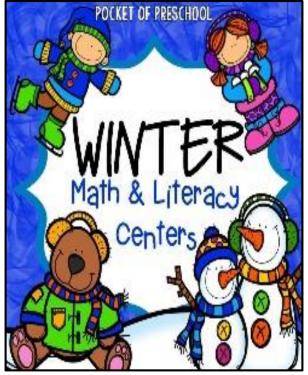



### you may also like...


Click on the cover to check it out!




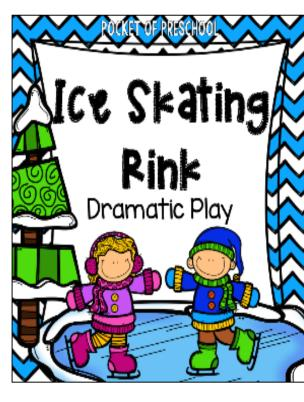















## subscribe to the NCWSIC++Cr

for exclusive freebies, lesson plan inspiration, updates, and a HUGE





HCIIO and Thank YOU for purchasing or downloading this item from my TPT store

#### Pocket of Preschool!

Any comments or questions please email me at pocketofpreschool@gmail.com

Please click the button in the store to "follow" me and SAVE! ALL NEW Products are 50% off for the first 24 hours after I post them!

### \*\*\*This product is for ONE teacher only.\*\*\*

You may NOT share this with colleagues, your entire grade, or school/district without purchasing the proper number of licenses. By purchasing and/or downloading this electronic file, you agree to the use as follows for personal use/single classroom use only. You can purchase additional licenses 50% off. Go on TPT, go to "my purchases", and click "buy additional licenses". Please contact me regarding pricing information on a site/school wide license.

NO part of this document may be distributed, posted on the internet, copied, edited, resold, or posted to a any type of shared drive. ALL contents of this document are under copyright protection including all text, graphics, content, and fonts. Thank you for respecting my hard word as well as the hard work of the artists whose work helped create this product.

LC+'S CONNCC+ follow me for freebies, giveaways, updates, tips, tricks, and to see my products in action!

**BI09** 

Terms

Pin+eres+

Facebook

TPT

Ins+agram

CreditS Thank you so much to the following designers for all their





































